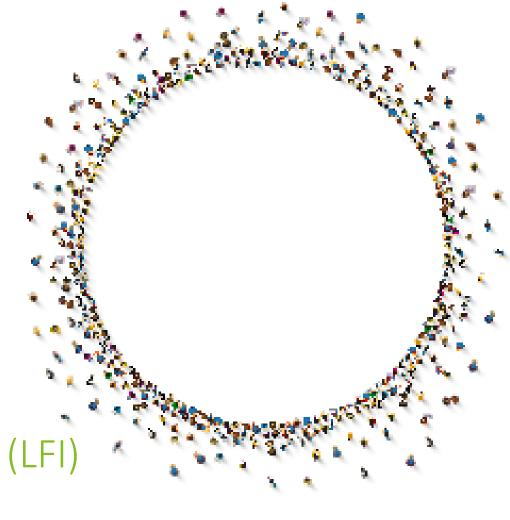
Monitor Institute by **Deloitte.**



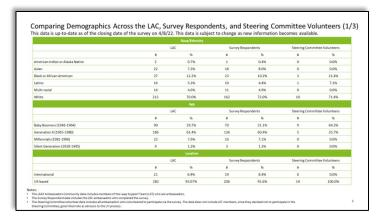
Leap Futures Initiative (LFI) 2022 Survey Results

Ambassador, Survey Respondent, and Steering Committee Volunteer Characteristics

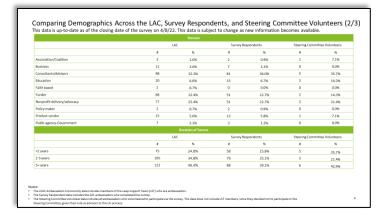
April 2022

Overview

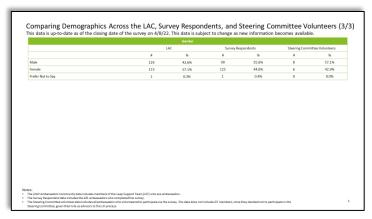
The following slides contain data that compares the LEAP Ambassadors Community (LAC), LFI survey respondents, and Steering Committee volunteers across certain characteristics.



Slide 3 compares the LAC, survey respondents, and LFI Steering Committee volunteers across race/ethnicity, age, and location.



Slide 4 compares the LAC, survey respondents, and LFI Steering Committee volunteers across **work domain and duration of tenure** as ambassadors.



Slide 5 provides the **gender** breakdown for the LAC, survey respondents, and LFI Steering Committee volunteers.

Comparing Demographics Across the LAC, Survey Respondents, and Steering Committee Volunteers (1/3)

This data is up-to-date as of the closing date of the survey on 4/8/22. This data is subject to change as new information becomes available.

		Race/Ethnicity					
	l	LAC		Survey Respondents		Steering Committee Volunteers	
	#	%	#	%	#	%	
American Indian or Alaska Native	2	0.7%	1	0.4%	0	0.0%	
Asian	22	7.3%	18	8.0%	0	0.0%	
Black or African American	37	12.2%	23	10.2%	3	21.4%	
Latino	16	5.3%	10	4.4%	1	7.1%	
Multi-racial	14	4.6%	11	4.9%	0	0.0%	
White	212	70.0%	162	72.0%	10	71.4%	
		Age					
	l	LAC		Survey Respondents		Steering Committee Volunteers	
	#	%	#	%	#	%	
Baby Boomers (1946-1964)	90	29.7%	70	31.1%	9	64.3%	
Generation X (1965-1980)	186	61.4%	136	60.4%	5	35.7%	
Millennials (1981-1996)	23	7.6%	16	7.1%	0	0.0%	
Silent Generation (1928-1945)	4	1.3%	3	1.3%	0	0.0%	
		Location					
	l	LAC		Survey Respondents		Steering Committee Volunteers	
	#	%	#	%	#	%	
International	21	6.9%	19	8.4%	0	0.0%	
US-based	282	93.07%	206	91.6%	14	100.0%	

Notes

- The LAC data includes members of the Leap Support Team (LST) who are ambassadors.
- The Survey Respondent data includes the 225 ambassadors who completed the survey.
- The Steering Committee volunteer data includes all ambassadors who volunteered to participate via the survey. The data does not include LST members, since they decided not to participate in the Steering Committee, given their role as advisors to the LFI process.

Comparing Demographics Across the LAC, Survey Respondents, and Steering Committee Volunteers (2/3)

This data is up-to-date as of the closing date of the survey on 4/8/22. This data is subject to change as new information becomes available.

		Domain					
	l	LAC		Survey Respondents		Steering Committee Volunteers	
	#	%	#	%	#	%	
Association/Coalition	3	1.0%	2	0.9%	1	7.1%	
Business	11	3.6%	7	3.1%	0	0.0%	
Consultants/Advisors	98	32.3%	81	36.0%	5	35.7%	
Education	20	6.6%	15	6.7%	2	14.3%	
Faith based	2	0.7%	0	0.0%	0	0.0%	
Funder	68	22.4%	51	22.7%	2	14.3%	
Nonprofit delivery/advocacy	77	25.4%	51	22.7%	3	21.4%	
Policy maker	2	0.7%	2	0.9%	0	0.0%	
Product vendor	15	5.0%	13	5.8%	1	7.1%	
Public agency-Government	7	2.3%	3	1.3%	0	0.0%	
		Duration of Tenure					
	L	LAC ¹		Survey Respondents		Steering Committee Volunteers	
	#	%	#	%	#	%	
<2 years	75	24.8%	58	25.8%	5	35.7%	
2-5 years	105	34.8%	79	35.1%	3	21.4%	
5+ years	122	40.4%	88	39.1%	6	42.9%	

Notes

- The LAC data includes members of the Leap Support Team (LST) who are ambassadors.
- The Survey Respondent data includes the 225 ambassadors who completed the survey.
- The Steering Committee volunteer data includes all ambassadors who volunteered to participate via the survey. The data does not include LST members, since they decided not to participate in the Steering Committee, given their role as advisors to the LFI process.

¹Duration of tenure data was available for 302 ambassadors, whereas data for the remaining characteristics was available for 303 ambassadors.

Comparing Demographics Across the LAC, Survey Respondents, and Steering Committee Volunteers (3/3)

This data is up-to-date as of the closing date of the survey on 4/8/22. This data is subject to change as new information becomes available.

Gender							
	LAC		Survey Respondents		Steering Committee Volunteers		
	#	%	#	%	#	%	
Male	129	42.6%	99	44.0%	8	57.1%	
Female	173	57.1%	125	55.6%	6	42.9%	
Prefer Not to Say	1	0.3%	1	0.4%	0	0.0%	

Notes

- The LAC data includes members of the Leap Support Team (LST) who are ambassadors.
- The Survey Respondent data includes the 225 ambassadors who completed the survey.
- The Steering Committee volunteer data includes all ambassadors who volunteered to participate via the survey. The data does not include LST members, since they decided not to participate in the Steering Committee, given their role as advisors to the LFI process.